e2v

EV8AQ160-DK Demo Kit Quad8 ADC

Demo Kit Summary

Main Features

- Demonstrator Board with VITA57 Standard Connectors
- Quad ADC with 8-bit Resolution
 - 1.25 Gsps Sampling Rate in 4-channel Mode
 - 2.5 Gsps Sampling Rate in 2-channel Mode
 - 5 Gsps Sampling Rate in 1-channel Mode
 - Built-in 4 to 4 Cross Point Switch
- On board PLL Generated 2.5 GHz Clock
- External Clock
- Four Analog Inputs with Different Configurations
 - Differential Driver (2 Types of Amplifier Provided)
 - Balun RF Transformer
 - Direct Input
- Full Compatibility with Xilinx ML605 Development Kit
- Control and Acquisition Display Using P.C. Based GUI
 - FFT Computation (PC Software Provided)
 - Flexible and Easy to Operate via USB2 (PC Software Provided without any License)
 - Monitoring of ADC Currents and Junction Temperature
- +12V Supply Adaptor Supplied.

Operating conditions

- Temperature Range: 10°C < T_{amb} < 40°C
- Operating with a Microsoft Windows PC Environment (Windows 2000, Windows XP, Windows Vista) via USB Interface

Applications

• Demonstration and Evaluation of EV8AQ160 Quad 8-bit Analog to Digital Converter



1. General Overview

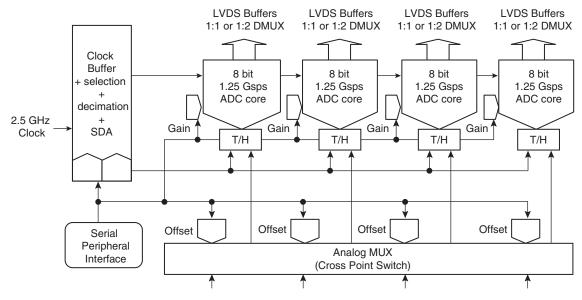
The QUAD 8bit Demo Kit enables the easy evaluation of the characteristics and performance of ADC QUAD 8bit EV8AQ160. The Demo kit is plug_and_play and needs little external equipment.

The Demo kit is delivered with software which allows acquisition of data using the FPGA. The QUAD 8bit Demo Kit is compatible with VITA57 FMC (FPGA Mezzanine Card) standard. The Demo kit QUAD 8bit is 100% compatible with XILINX VIRTEX 6 evaluation kit ML605.

This board is designed for use as a reference design. All front end devices are fitted including: DC-DC regulator, ADC driver, clock generator etc. The FPGA VHDL data acquisition code for the ML605 board is supplied.

1.1 EV8AQ160 Block Diagram





2. EV8AQ160 Description

The Quad ADC integrates four 8-bit ADC cores which can operate independently (4-channel mode) or grouped by 2 cores (2-channel mode with the ADCs interleaved two by two or 1-channel mode where all four ADCs are all interleaved).

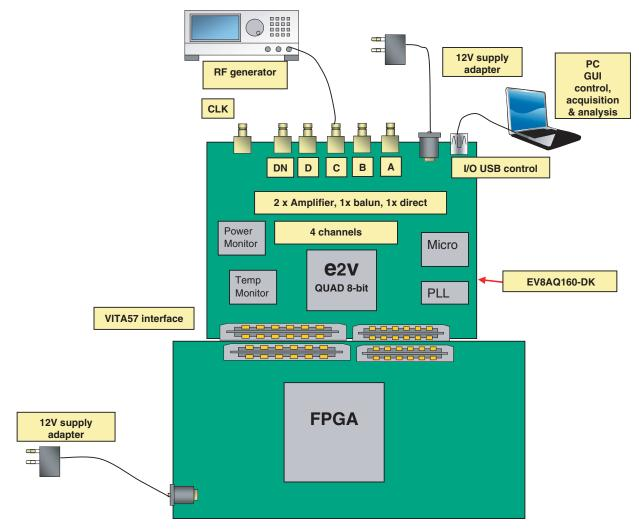
All four ADCs are clocked by the same external input clock signal and controlled via an SPI (Serial Peripheral Interface). An analog multiplexer (Cross point Switch) is used to select the analog input depending on the mode the Quad ADC is used.

The Clock Circuit is common to all four ADCs. This block receives an external 2.5 GHz clock (maximum frequency) and preferably a low jitter symmetrical signal. In this block, the external clock signal is then divided by two in order to generate the internal sampling clocks:

- in 4-channel mode, the same 1.25 GHz clock is directed to all four ADC cores and T/H.
- in 2-channel mode, the in-phase 1.25 GHz clock is sent to ADC A or C and the inverted 1.25 GHz clock is sent to ADC B or D, while the analog input is sent to both ADCs, resulting in an interleaved mode with an equivalent sampling frequency of 2.5 Gsps.

EV8AQ160-DK

- in 1-channel mode, the in-phase 1.25 GHz clock is sent to ADC A while the inverted 1.25 GHz clock is sent to ADC B, the in-phase 1.25 GHz clock is delayed by 90° to generate the clock for ADC C and the inverted 1.25 GHz clock is delayed by 90° to generate the clock for ADC D, resulting in an interleaved mode with an equivalent sampling frequency of 5 Gsps.
- Figure 2-1. EV8AQ160-DK Demo Kit System Architecture (When Connected with a VIRTEX6 Evaluation Kit)



The complete system is built with the e2v demo kit and an FPGA development kit.

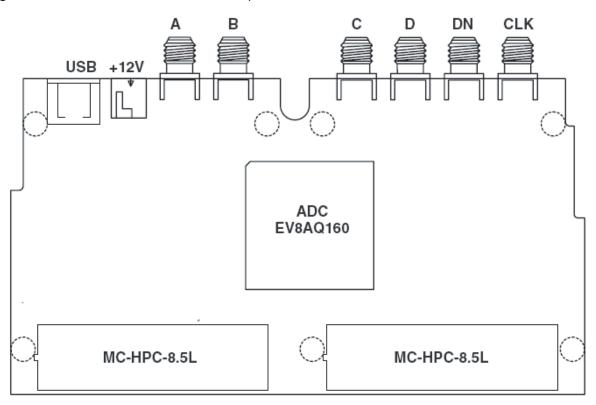
e2v Demo kit contains the following items:

- Quad 8-bit Demo kit with EV8AQ160CTPY
- Cables & Power Supply
 - Universal 12V power Adapter & Cables
 - USB Cable to communicate with a PC (control of ADC settings and settings for data acquisition)
- 4 analog inputs with SMA connectors
- 1 clock input with SMA connector (if external clock input is programming)

EV8AQ160-DK

- 2 SAMTEC MC-HPC-8.5L connectors HPC (High Pin Count) compatible with VITA57 standard for ADC LVDS digital outputs
- CD ROM with Graphical User Interface (GUI) Software
- Note: The ML605 VIRTEX 6 Evaluation kit with XC6VVLX240T-1FFG1156 FPGA is not supplied within the e2v kit and should be purchased separately from Xilinx or its authorized distributors.

Figure 2-2. EV8AQ160-DK Demo Kit Simplified Schematic



EV8AQ160-DK

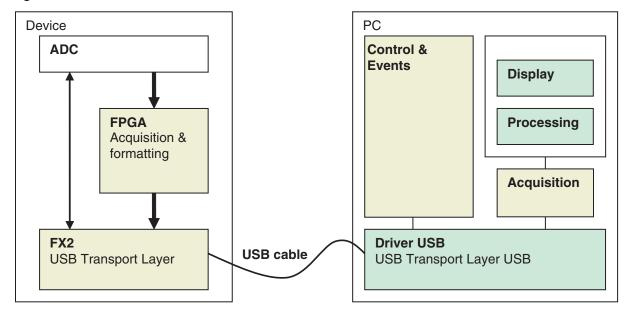


Figure 2-3. EV8AQ160-DK Demo Kit Functional Architecture

Acquisition and formatting of ADC digital output data are done within the FPGA Evaluation Kit.

Data is then transmitted again to the ADC Demo Kit.

A USB driver on the ADC Demo kit allows for transmission of the data to the computer that performs the display and processing of ADC output data (FFT).

Software and Graphical User Interface are provided with the Demo Kit.

The provided software operates using Labview RunTime (no license required).

3. Ordering Information

Table 3-1.	Ordering Information
------------	----------------------

Part Number	Temperature Range	Comments
EV8AQ160TPY-A-DK	Ambient	ROHS compliant

e2v

How to reach us

Home page: www.e2v.com

Sales offices:

Europe Regional sales office

e2v Itd 106 Waterhouse Lane Chelmsford Essex CM1 2QU England Tel: +44 (0)1245 493493 Fax: +44 (0)1245 492492 mailto: enquiries@e2v.com

e2v sas

16 Burospace F-91572 Bièvres Cedex France Tel: +33 (0) 16019 5500 Fax: +33 (0) 16019 5529 mailto: enquiries-fr@e2v.com

e2v gmbh

Industriestraße 29 82194 Gröbenzell Germany Tel: +49 (0) 8142 41057-0 Fax: +49 (0) 8142 284547 mailto: enquiries-de@e2v.com

Americas

e2v inc 520 White Plains Road Suite 450 Tarrytown, NY 10591 USA Tel: +1 (914) 592 6050 or 1-800-342-5338, Fax: +1 (914) 592-5148 mailto: enquiries-na@e2v.com

Asia Pacific

e2v Itd 11/F., Onfem Tower, 29 Wyndham Street, Central, Hong Kong Tel: +852 3679 364 8/9 Fax: +852 3583 1084 mailto: enquiries-ap@e2v.com

Product Contact:

e2v Avenue de Rochepleine BP 123 - 38521 Saint-Egrève Cedex France Tel: +33 (0)4 76 58 30 00 **Hotline:** mailto: hotline-bdc@e2v.com

Whilst e2v has taken care to ensure the accuracy of the information contained herein it accepts no responsibility for the consequences of any use thereof and also reserves the right to change the specification of goods without notice. e2v accepts no liability beyond that set out in its standard conditions of sale in respect of infringement of third party patents arising from the use of tubes or other devices in accordance with information contained herein.